

Im Hofstätt 11 D-72359 Dotternhausen Phone +49 (0)7427 9480-0 Fax +49 (0)7427 9480-7025 e-mail info@proactiv-gmbh.de www.proactiv-gmbh.com

CE	
Quotation date: Consultation was carried out by Staff at the medical supplies shop: PRO ACTIV field representative:	WHEEL-E
PRO ACTIV field representative:	Up to 150 kg trailer load and 10 kg load capacity,
Crder date: According to GTC PRO ACTIV Reha-Technik GmbH	 equipped with: Docking plate for quick coupling to the "Quick-Snap adapter" Indicator display for driving speed, support level and charge status display Driving speed up to 6 km/h with reverse gear, adjustable
Medical suppliers/company address: Cust. no.:	 via drive signal transmitter on the right With hydraulic disc brake system and additional mechanical disc brake with parking function Parking stand with manoeuvring rollers Handlebars, attached to the angle-adjustable front end
Street:	- Sigma LED battery lighting set with front and rear light
Postcode / city:	- Drive wheel 20" (ETRTO 406), black rim - Black drive unit
Phone:	- Black drive unit
	"The powerful, high-performance
Fax:	drive for demanding conditions" Climbing power up to 15%
E-Mail:	A9130100031-020 € 6,400.00
Invoicing address, other(see below) Cust. no.: Name: Street: Postcode / city:	
Shipping address, other (see below) Cust. no.:	
Name:	
Street:	
Postcode / city:	
Customer name/commission: Surname, forename: Street:	Please note: When purchasing a WHEEL-E in combination with a wheelchair, the discounted VAT rate applies for the complete unit.
Postcode / city:	
Phone:	Body size
E-Mail:	Body height: cm
D.O.B:	Upper body cm height:
Paying organisation: ————————————————————————————————————	Weight:kg
Indication:	Information essential to process the order.

N. C

- 1 - 2023-02-16 / The prices are plus statutory value-added tax and shipping costs Order sheet WHEEL-E Rev. 03 UK

Brake system

Parking disk brake, locking lever mounted to the right on the handlebar

A9130300106 € 153.40 Not in conjunction with double disk brake system

Double disc brake system "Magura" brake disk Ø 203 mm

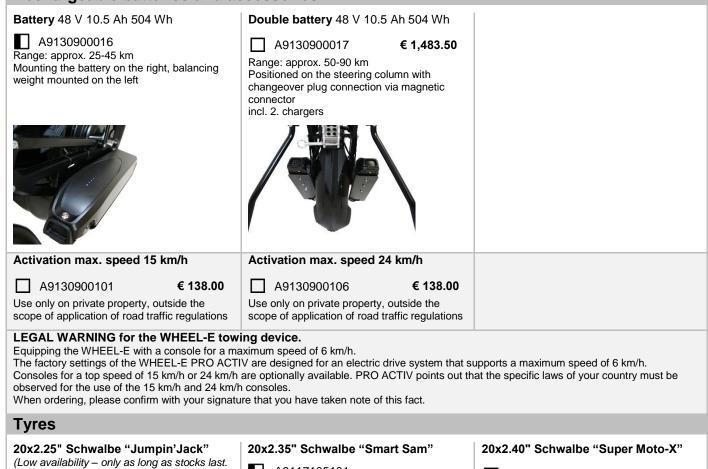
A9130300105

Recommended from a towed weight of 80 kg and steep slopes, brake-lock function via locking bar

€ 193.20



Rechargeable batteries and accessories



(Low availability – only as long as stocks last. Alternative option: Schwalbe "Smart Sam")

A9130105131 (ETRTO 406-57)



A9117105101 (ETRTO 406-60) Profiled tyres Puncture protection level 3.5



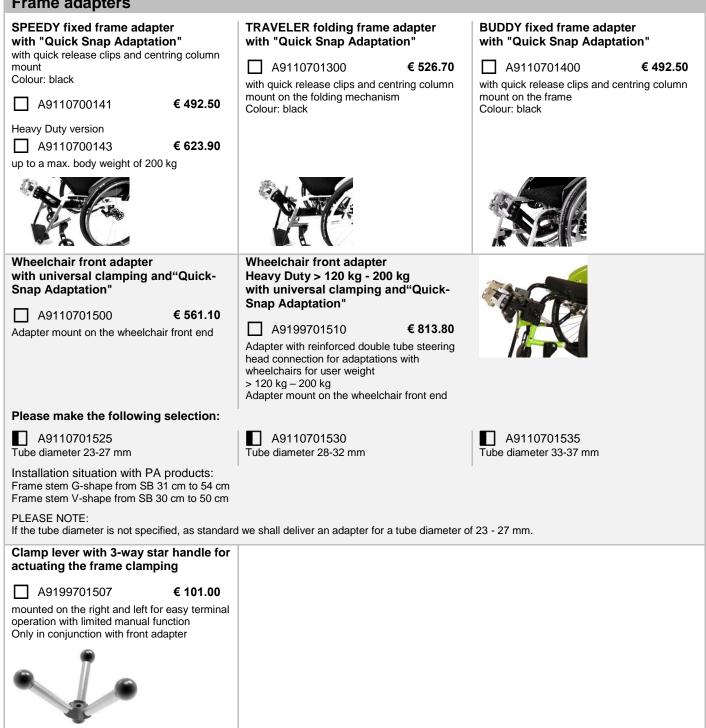
A9130105132 (ETRTO 406-62) Puncture protection level 6 € 27.40



20x4.0" BFT tyres		
☐ A9130105130 € 41.90 (ETRTO 406-100)		
Profile tyres, Fat Tire		
Handlebar		
Steering column		
A9130600001 Steering column length 220 mm		
A9130600002 Steering column length 280 mm		
A9130600003 Steering column length 340 mm Adjustable angle via clamped hinge on the fork bridge		
Accessories		
SKS mudguard	MX mudguard Colour: Orange	MX mudguard Colour: black
A9130500003 removable	□ A9130500002 € 78.20 Permanently mounted	A9130500004 € 78.20 Permanently mounted
Aluminium luggage rack "cargo	Bottle holder with drinking bottle	LED headlight
systems" A9110903290 € 179.70 Colour: black Maximum load weight of 10 kg on the loading platform, max. 15 kg in combination with luggage bags with low loading height.	A9130900001 € 22.70 mounted on the rechargeable battery rail left, side side Not in combination with double rechargeable battery	A9130900004 € 116.00 Supply of the LED front light via the rechargeable battery of the drive system. Back light as plug-on light supplied by a battery. Lighting set omitted.

Rear view mirror left	Rear view mirror right	
A9130900002 € 88.80	☐ A9130900003 € 88.80	
Options for users with reduce	d function	
Rotary throttle Triride	Gas assistance for WHEEL-E	Tetra gas actuation
A9130200019 € 44.40 Instead of the thumb throttle lever, the rotary throttle is installed. Mounted on the right-hand side of the handlebar.	A9130200017 € 26.70 Can be clamped without tools to the WHEEL- E rotary grip	☐ A9130400100 € 327.80 right side
Tetra brake actuation	Chest strap for upper body fixation	Quick release clip lever extension for fixed frame adapter
A9130400101 € 357.70 Brake actuation side left, with brake actuation	□ Size S (105 cm) A9000800016 € 220.80	A9110700004 € 98.90
via rotary function with hand rest	☐ Size M (125 cm) € 220.80	to make the opening and closing of the quick release clips easier
	A9000800013 € 220.00	Only in combination with rigid frame adapter
	A9000800014	
	□ Size XL (165 cm) A9000800017 € 220.80 Consisting of elastic webbing material in combination with neoprene with Velcro and operating tab. Colour: black Colour: black	
Securing the lever extension with	Eccentric connection lever extension	Centring column adaptation
Iocking bolt □ A9199000084 € 82.90 Can only be used for the lever extension on the quick release clip.	for Quick Snap connection simplifies opening or closing the Quick Snap Adapter. Tetra version □ A9110700005 € 70.30 Straight version	assistance A9110700002 € 52.40 in order to make inserting the central adapter easier
	Only in combination with rigid frame adapter □ A9110700006 € 70.30 Curved version Only in conjunction with front adapter	
Parking stand with operating lever for high operating comfort		
□ A9110900004 € 55.90 with longer actuating lever and reduced spring force		

Frame adapters



Wheelchair-dependent accessories

Extended bike plate

For SPEEDY A1/A2 A9110100100-002	€ 352.20
For BUDDY A9110100100-003	€ 352.20
For TRAVELER A9110100100-001 amber integrated k can be adjusted independe	€ 352.20 ently

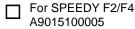


Wheelbase extension via "grid mechanism with pulling operation"

For SPEEDY 4all / 4teen / 4you / TRAVELER 4you A9110102001 removable, with continuous axle tube 4°/ 6° camber integrated Track can be adjusted independently



Wheelbase extension, angleadjustable and removable



€ 677.30

with continuous axle tube, height adjustment via gear joint adjustable in 6° angular increments wheel position displacement approx.14 cm 4°/6° camber integrated, adjustable track Attachment possibility must be checked by PRO ACTIV. Only in combination with base plate. Up to 120 kg load capacity.



Front brake

A9125500120

as hill start assist with anti-roll back device, compatible for mounting in combination with the wheelchair knee lever brake. Required for WHEEL-E with 15 km/h individual operating permit.

€ 145.20

For combination with wheelbase extension, item A9000700000 / A9000700173 Retaining bars Adjustment range 295 mm is also required



Services

Handover and instruction for the handbike/traction device by the dealer incl. mounting the frame adapter

on a PRO ACTIV wheelchair A9990000008

Prod. no.:

on a third-party product

Manufacturer: ___

Model:

Frame tube ø ____ mm

Notes and remarks:

Location, Date

Signature End customer/dealer

The signature field is intended for the consultant and insured person. This confirms that the intended equipment is intended for the insured person.

- 6 - 2023-02-16 / The prices are plus statutory value-added tax and shipping costs Order sheet WHEEL-E Rev. 03 UK